





# DIGITAL MONEY: A JOURNEY WORTH TAKING

Digital money delivers benefits for all stakeholders. But are countries doing enough to drive digital money readiness? And what can the world learn from the countries leading the digital charge? Citi and Imperial College London's Digital Money Index provides the answers.

# Table of Contents

| Introduction                          | 03 |
|---------------------------------------|----|
| Insights from the Digital Money Index | 04 |
| Countries are moving up the clusters  | 05 |
| Digital money delivers results        | 07 |
| Taking a proactive approach           | 08 |
| Endnotes                              | 08 |
| Appendix: 2019 Index Results          | 1C |



Naveed Sultan Global Head of Treasury and Trade Solutions Citi

+44 (20) 7500-5153 naveed.sultan@citi.com



**Seshadri Rengarajan** VP, Digital Strategy Citi

+91 (80) 4041-6550 r.seshadri@citi.com



**Nagarajan Ganesan** AVP, Digital Strategy Citi

+91 (80) 6189-6538 nagarajan.ganesan@citi.com

## Contributors

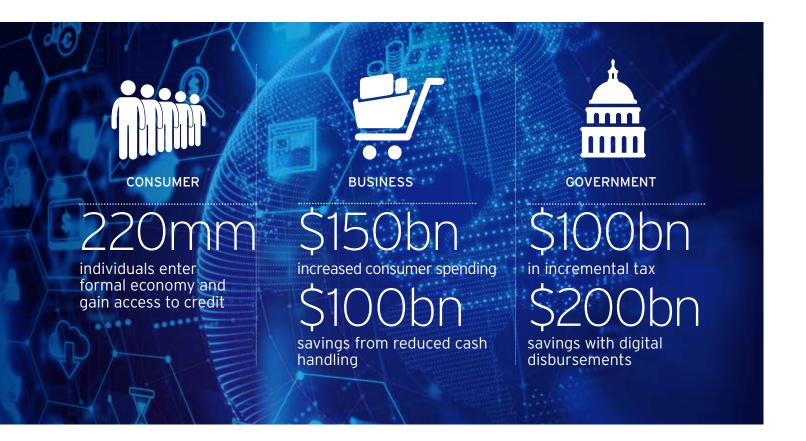
Imperial's Centre for Global Finance and Technology

### Introduction

The world is changing fast, driven by the forces of globalization, urbanization and digitization. The world's largest 300 metropolitan economies already generate around 50% of global output<sup>1</sup>; cross-border flows account for 10% or \$8.8 trillion of the world economy<sup>2</sup> and there are now more than 20 billion<sup>3</sup> connected devices (including internet of things devices); and last year global web sales neared \$3 trillion<sup>4</sup>

Digital money is one common enabler for these changes. It facilitates smart cities. Half of all London pay-as-you-go subway and rail rides are paid with contactless cards<sup>5</sup>; the Singapore transit authority plans to phase out cash by 2020. In 2018, approximately \$225 billion of personal remittances were delivered digitally<sup>6</sup>. Connected commerce has already reached approximately \$25 billion in value with all of these payments driven by embedded wallets.<sup>7</sup>

Digital money benefits all stakeholders. Citi research shows that a 10% increase in digital money adoption by countries within the index would facilitate access to formal financial services and cheaper credit for 220 million individuals. That would deliver a \$150 billion lift in consumer spending, which raises businesses' revenues, while digital payments also cuts cash handling costs for businesses by \$100 billion. Meanwhile, governments pocket \$100 billion more in taxes and savings of \$200 billion by digitizing disbursements. In total, up to \$1 trillion of new flows would enter the formal economy.8

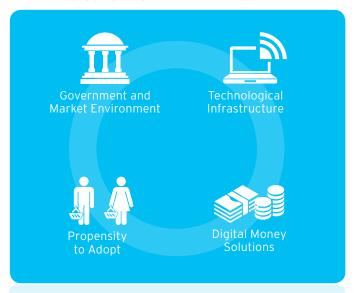


# Insights from the Digital Money Index

Citi, in partnership with Imperial College London, launched the Digital Money Index six years ago to track the development of digital money readiness. The 84 countries tracked by the Digital Money Index have made significant progress in their digital money journey, with a 5.5% improvement in overall digital money readiness over the last five years.

### Diagram 1

### 4 PILLARS CONSTITUTE THE INDEX...



#### ALIGNING COUNTRIES INTO 4 CLUSTERS...



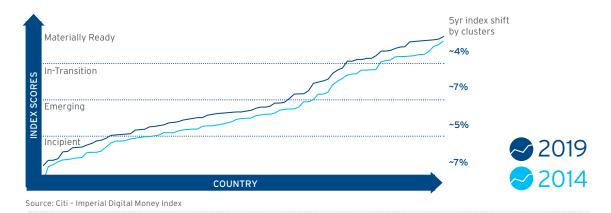
The Index groups countries into four clusters of digital money readiness - incipient, emerging, in-transition and materially ready (see diagram 1). Improvements can be seen for each cluster over the past five years, although progress is not even. Incipient and in-transition countries have experienced a higher than average increase in their readiness, while emerging and materially ready countries demonstrate below average progress in their readiness. Rapid progress by incipient countries is explained by their low starting base.

Countries at an earlier stage of readiness typically face challenges relating to lack of financial and

communications infrastructure and access to basic financial services. Those that are more mature face challenges relating to availability and adoption of digital money solutions.

While countries in the emerging cluster are likely to have solved infrastructure and access challenges, they often face challenges relating to the availability of appropriate digital money solutions, which explains their below average performance. In-transition countries are making good progress in introducing relevant digital money solutions and gaining support from appropriate stakeholders to drive adoption.

5.5%
Index movement over the past 5 years

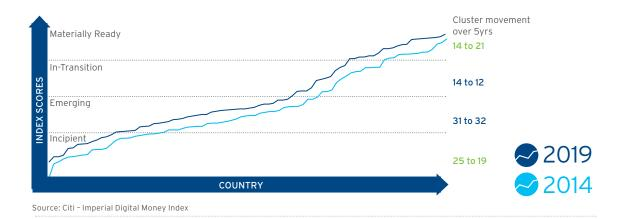


### Countries are moving up the clusters

Of the total number of countries in the Index, 20% have advanced from one cluster to another in the past five years – moving from incipient to emerging, for example – reflecting the increase in digital readiness. These 18 countries are evenly distributed; six countries progressed from incipient to emerging;

five countries from emerging to in-transition; and seven from in-transition to materially ready.

Countries that have advanced from one cluster to another have typically done so by overcoming bottlenecks associated with their respective clusters and peers.



# Explaining incipient to emerging advances

Lack of infrastructure and lack of access to financial services are the biggest bottlenecks faced by countries in the incipient cluster. The six countries that advanced to enter the emerging cluster have addressed these challenges. India is exemplary in this respect.

India's movement from incipient to emerging is driven by the government's decision to launch a no-frills bank account (Jan Dhan) - 350 million accounts have now been opened. The government has also enabled fintech-led digital

solutions and facilitated development of low-cost solutions such as the BHIM mobile payment app and the UPI real-time payment system.

## What drives emerging to in-transition advances?

Countries in emerging clusters have basic access to traditional financial services infrastructure, but face challenges in creating and strengthening their digital money infrastructure and building momentum behind digital money solutions. The five countries that advanced from emerging to in-transition have managed to confront these challenges. Poland provides a great example.



The Polish government encouraged businesses to open bank accounts for employees to pay salaries directly into bank accounts, while focusing on using electronic modes of payment to distribute pension and other retirement benefits. The Government also distributed point-of-sale terminals to SMEs to drive adoption of digital payments. In addition, Government also reduced interchange on debit cards to 0.2% and 0.3% on other cards. As a result of these initiatives, Poland witnessed 2X growth in average transaction per card between 2014 and 2017.

# Making the leap from in-transition to materially ready

Unlike the other two clusters, countries in the top clusters face challenges primarily in encouraging consumers and businesses to adopt digital money. The seven in-transition countries that advanced to the top cluster have tried to address adoption challenges with innovative interventions. But adoption will continue to pose a challenge for all countries. South Korea can perhaps provide a model given its successful interventions.

South Korea, where digital payments were already high due to tax incentives for digital payments, concentrated its efforts on ensuring availability of innovative digital solutions and driving adoption of digital money solutions. Initiatives such as the 'coinless' project which focused on driving consumer adoption of digital payments, enabling of FinTech led mobileonly banks and sandboxes for developing and testing innovative solutions with an exemption from regulatory scrutiny for two years drove



availability of solutions. These initiatives have successfully driven a 6-percentage point decline in cash payments between 2016 and 2017.<sup>13</sup>

### Digital money delivers results

The benefits of digital money have long been apparent and well-articulated by key influencers. Increasingly there is clear evidence that countries are recognizing the potential gains offered by digital money.

Mexico, for example, has digitized social transfers and embarked on a Digital Mexico program to further support its transition to a digital economy. Today more than half of social transfer recipients receive benefits digitally, and the government of Mexico is saving around \$1.3 billion a year as a result.<sup>14</sup> Extrapolating this for

all the countries in the Index that have deployed similar initiatives to digitize social transfers, Citi estimates savings from digital disbursements of almost \$70 billion a year<sup>15</sup>

Elsewhere, Kenyans have enjoyed an increase in personal consumption with rise of digital money solutions. Mobile money users in Kenya save almost \$150 million a year due to reduced cash handling costs, easy access to credit and accrued interest from depositing excess cash with their mobile financial service provider. Extrapolating this for all the countries in the Index, Citi estimates that digital money solutions enable consumers to save close to \$90 billion every year<sup>17</sup>, which is then available for spending and helps to drive economic growth.

### Taking a proactive approach

Given the clear benefits from digital money, countries need to become more assertive and hands-on in driving digital money readiness. The Index reveals several countries well poised to advance clusters in the coming years, on the back of a comprehensive approach to digital money readiness. Their strategies inform the following guidelines for success:

**Develop a holistic approach:** The regulatory environment, enabling infrastructure, solution provisioning, and consumer and business adoption are all equally important to building a strong digital money environment.

Address typical bottlenecks: Digital money readiness is a journey. Once the basic infrastructure and access issues are solved, countries need to continuously focus on strengthening and expanding digital money infrastructure, ensure availability of relevant solutions and intervene at appropriate times to drive adoption.

Provide incentives for consumers and businesses alike: Consumers and businesses both need to be weaned from traditional paper money. Successful case studies demonstrate the effectiveness of tax incentives in driving business adoption while tools such as cashback hold promise in driving consumer use, especially in low-income groups.

### Take advantage of technology drivers:

Emerging digital ecosystems are underpinned by digital money and hold tremendous sway over consumer behavior. As mobility/ride sharing and ecommerce ecosystems demonstrate, consumers can be influenced to transact digitally with the right use case and user experience. Providing an enabling atmosphere for these digital ecosystems to thrive will go a long way in driving consumer adoption of digital money.

### Footnotes

- https://www.brookings.edu/research/global-metro-monitor-2018/
- https://unctad.org/meetings/en/Presentation/tdb65pt2\_item5\_presentation\_ LKrstic\_en.pdf
- 3 https://www.statista.com/statistics/471264/iot-number-of-connecteddevicesworldwide/
- 4 https://www.digitalcommerce360.com/article/global-ecommerce-sales/
- https://tfl.gov.uk/info-for/media/press-releases/2018/april/half-of-all-tube-and-rail-pay-as-you-go-journeys-across-london-using-contactless
- 6 https://www.businessinsider.com/the-digital-remittances-report-2018-12?r=US&IR=T
- https://which-50.com/vehicle-based-payments-to-propel-financial-iot-to-410-billion-in-transactions-by-2023/
- <sup>8</sup> Citi Research Based on regression of the Citi-Imperial Digital Money Index against GNI. Estimate based on a 10% increase in digital money readiness and commensurate increase in adoption

- 9 https://www.pmjdy.gov.in/account
- https://markets.businessinsider.com/news/stocks/payments-in-poland-2017what-consumers-want-1012142641
- https://www.ibanet.org/Article/NewDetail.aspx?ArticleUid=fda1d6fa-e429-447ebe90-c868ec42bbe7
- https://www.businesswire.com/news/home/20181112005338/en/Payments-Poland-2018---Total-Number-Payments
- <sup>13</sup> https://en.yna.co.kr/view/AEN20181011013200320
- 14 https://www.betterthancash.org/news/blogs-stories/digitization-of-payments-in-mexico-saves-billions
- <sup>15</sup> Citi research and estimates
- 16 http://www.rich.co.ke/media/docs/True%20Value%20Booklet\_Mail.pdf
- <sup>17</sup> Citi research and estimates



# Appendix: 2019 Index Results

### Digital Money Index

| Rank | Country              | Change in rank<br>from 2014 | Government<br>and Market<br>Support | Technology<br>and Financial<br>Infrastructure | Digital Money<br>Solutions | Propensity<br>to adopt | Cluster          |
|------|----------------------|-----------------------------|-------------------------------------|---|----------------------------|------------------------|------------------|
| 1    | Finland              | 0                           | 5                                   | 2   | 5                          | 6                      | Materially Ready |
| 2    | Sweden               | 0                           | 12                                  | 8   | 6                          | 2                      | Materially Ready |
| 3    | Norway               | 0                           | 16                                  | 11  | 1                          | 3                      | Materially Ready |
| 4    | United States        | 6                           | 4                                   | 5   | 12                         | 4                      | Materially Ready |
| 5    | United Kingdom       | 0                           | 11                                  | 10  | 2                          | 5                      | Materially Ready |
| 6    | Singapore            | 3                           | 1                                   | 3   | 4                          | 16                     | Materially Ready |
| 7    | Switzerland          | -1                          | 2                                   | 4   | 17                         | 8                      | Materially Ready |
| 8    | Netherlands          | -4                          | 6                                   | 14  | 15                         | 1                      | Materially Ready |
| 9    | Denmark              | -2                          | 17                                  | 7   | 9                          | 7                      | Materially Ready |
| 10   | New Zealand          | 1                           | 8                                   | 16  | 7                          | 11                     | Materially Ready |
| 11   | Germany              | 2                           | 7                                   | 9   | 18                         | 9                      | Materially Ready |
| 12   | Canada               | 2                           | 18                                  | 15  | 3                          | 10                     | Materially Ready |
| 13   | Hong Kong            | -5                          | 3                                   | 1   | 22                         | 23                     | Materially Ready |
| 14   | Japan                | 1                           | 10                                  | 12  | 10                         | 21                     | Materially Ready |
| 15   | United Arab Emirates | 4                           | 9                                   | 24  | 16                         | 14                     | Materially Ready |
| 16   | Australia            | -4                          | 22                                  | 13  | 14                         | 17                     | Materially Ready |
| 17   | Belgium              | 0                           | 20                                  | 17  | 19                         | 12                     | Materially Ready |
| 18   | Austria              | -2                          | 21                                  | 6   | 21                         | 19                     | Materially Ready |
| 19   | Korea, Republic of   | 2                           | 25                                  | 18  | 8                          | 15                     | Materially Ready |
| 20   | Ireland              | -2                          | 13                                  | 27  | 13                         | 18                     | Materially Ready |
| 21   | Israel               | 2                           | 19                                  | 20  | 20                         | 13                     | Materially Ready |
| 22   | France               | 0                           | 23                                  | 21  | 23                         | 20                     | In-transition    |
| 23   | Malaysia             | 1                           | 14                                  | 25  | 25                         | 25                     | In-transition    |
| 24   | Qatar                | -4                          | 15                                  | 38  | 26                         | 24                     | In-transition    |
| 25   | Czech Republic       | 2                           | 28                                  | 19  | 32                         | 22                     | In-transition    |
| 26   | Spain                | 0                           | 31                                  | 22  | 28                         | 28                     | In-transition    |
| 27   | Portugal             | -2                          | 30                                  | 28  | 24                         | 27                     | In-transition    |
| 28   |                      | 0                           | 32                                  | 33  | 27                         | 26                     | In-transition    |
| 29   | Saudi Arabia         | 1                           | 24                                  | 41  | 30                         | 31                     | In-transition    |
| 30   |                      | 7                           | 39                                  | 32  | 31                         | 29                     | In-transition    |
| 31   | China                | 7                           | 29                                  | 42  | 29                         | 33                     | In-transition    |
| 32   | Chile                | -3                          | 34                                  | 23  | 38                         | 30                     | In-transition    |
| 33   |                      | 2                           | 42                                  | 26  | 40                         | 32                     | In-transition    |
| 34   | Thailand             | 10                          | 38                                  | 29  | 47                         | 36                     | Emerging         |
| 35   | Turkey               | -4                          | 55                                  | 35  | 33                         | 35                     | Emerging         |
| 36   | Costa Rica           | -4                          | 36                                  | 31  | 48                         | 34                     | Emerging         |
| 37   |                      | -3                          | 37                                  | 30  | 54                         | 39                     | Emerging         |
| 38   | Hungary              | -2                          | 47                                  | 34  | 44                         | 41                     | Emerging         |
| 39   |                      | 7                           | 27                                  | 40  | 60                         | 38                     | Emerging         |
| 40   | Russian Federation   | 7                           | 63                                  | 44  | 35                         | 37                     | Emerging         |
| 41   |                      | -8                          | 72                                  | 36  | 36                         | 44                     | Emerging         |
| 42   | Kuwait               | -2                          | 54                                  | 53  | 41                         | 43                     | Emerging         |

Note: In this year's index, we have made some progressive improvements with the quality of the underlying data sources and underlying methodology, which results in slight adjustments to the relative rankings of countries in the index. We have carried forward the changes to the previous year's index as well to enable a true comparison

■ Materially ready ■ In-Transition ■ Emerging ■ Incipient

| Rank | Country            | Change in rank<br>from 2014 | Government<br>and Market<br>Support | Technology<br>and Financial<br>Infrastructure | Digital Money<br>Solutions | Propensity<br>to adopt | Cluster   |
|------|--------------------|-----------------------------|-------------------------------------|---|----------------------------|------------------------|-----------|
| 43   | South Africa       | -4                          | 33                                  | 50  | 61                         | 40                     | Emerging  |
| 44   |                    | -3                          | 51                                  | 39  | 42                         | 51                     | Emerging  |
| 45   | Sri Lanka          | 0                           | 46                                  | 59  | 34                         | 57                     | Emerging  |
|      | Kenya              | 3                           | 35                                  | 56  | 52                         | 42                     | Emerging  |
| 47   |                    | 16                          | 80                                  | 70  | 11                         | 68                     | Emerging  |
| 48   | Kazakhstan         | -6                          | 57                                  | 51  | 39                         | 53                     | Emerging  |
| 49   |                    | -1                          | 44                                  | 37  | 55                         | 52                     | Emerging  |
| 50   | Mongolia           | 6                           | 68                                  | 46  | 37                         | 48                     | Emerging  |
|      |                    | -8                          | 69                                  | 47  | 45                         | 47                     | Emerging  |
| 52   |                    | 1                           | 41                                  | 58  | 49                         | 58                     | Emerging  |
|      |                    | -3                          | 48                                  | 55  | 51                         | 50                     | Emerging  |
| 54   |                    | 7                           | 26                                  | 43  | 62                         | 73                     | Emerging  |
|      | Greece             | -4                          | 60                                  | 66  | 43                         | 54                     | Emerging  |
|      | Mexico             | -2                          | 62                                  | 45  | 59                         | 55                     | Emerging  |
| 57   |                    | -2                          | 66                                  | 49  | 50                         | 60                     | Emerging  |
|      |                    | 6                           | 79                                  | 64  | 46                         | 46                     | Emerging  |
|      | Morocco            | -2                          | 43                                  | 52  | 64                         | 66                     | Emerging  |
| 60   |                    | -8                          | 58                                  | 73  | 65                         | 45                     | Emerging  |
|      |                    | 7                           | 59                                  | 62  | 63                         | 56                     | Emerging  |
| 62   |                    | -4                          | 52                                  | 54  | 78                         | 49                     | Emerging  |
| 63   |                    | -1                          | 40                                  | 65  | 67                         | 69                     | Emerging  |
| 64   | Dominican Republic | -5                          | 71                                  | 63  | 58                         | 62                     | Emerging  |
|      |                    | 0                           | 64                                  | 48  | 68                         | 67                     | Emerging  |
|      |                    | 3                           | 56                                  | 67  | 66                         | 72                     | Incipient |
|      |                    | 3                           | 81                                  | 60  | 73                         | 59                     | Incipient |
|      |                    | 6                           | 65                                  | 57  | 72                         | 71                     | Incipient |
|      |                    | -3                          | 49                                  | 68  | 70                         | 74                     | Incipient |
|      |                    | 2                           | 82                                  | 69  | 56                         | 61                     | Incipient |
|      |                    | -11                         | 78                                  | 61  | 75                         | 65                     | Incipient |
|      |                    | 4                           | 70                                  | 74  | 53                         | 80                     | Incipient |
|      |                    | -2                          | 50                                  | 81  | 74                         | 63                     | Incipient |
|      |                    | 1                           | 61                                  | 71  | 79                         | 78                     | Incipient |
|      |                    | -2                          | 73                                  | 75  | 77                         | 75                     | Incipient |
|      |                    | 2                           | 76                                  | 78  | 82                         | 64                     | Incipient |
|      |                    | -10                         | 67                                  | 79  | 69                         | 77                     | Incipient |
|      |                    | 1                           | 45                                  | 83  | 76                         | 76                     | Incipient |
|      |                    | 1                           | 74                                  | 76  | 80                         | 79                     | Incipient |
|      |                    | 2                           | 77                                  | 77  | 71                         | 82                     | Incipient |
|      |                    | -4                          | 84                                  | 72  | 57                         | 70                     | Incipient |
|      |                    | 1                           | 53                                  | 84  | 83                         | 83                     | Incipient |
|      |                    | -2                          | 83                                  | 80  | 81                         | 81                     | Incipient |
| 84   | Ethiopia           | 0                           | 75                                  | 82  | 84                         | 84                     | Incipient |
|      |                    |                             |                                     |   |                            |                        |           |

#### IMPORTANT DISCLOSURES

This communication has been prepared by Citigroup Global Markets Inc. and is distributed by or through its locally authorized affiliates (collectively, the "Firm"). This communication is not intended to constitute "research" as that term is defined by applicable regulations. Unless otherwise indicated, any reference to a research report or research recommendation is not intended to represent the whole report and is not in itself considered a recommendation or research report. The views expressed herein may change without notice and may differ from those views expressed by other Firm personnel.

You should assume the following: The Firm may be the issuer of, or may trade as principal in, the financial instruments referred to in this communication or other related financial instruments. The author of this communication may have discussed the information contained herein with others within the Firm and the author and such other Firm personnel may have already acted on the basis of this information (including by trading for the Firm's proprietary accounts or communicating the information contained herein to other customers of the Firm). The Firm performs or seeks to perform investment banking and other services for the issuer of any such financial instruments. The Firm, the Firm's personnel (including those with whom the author may have consulted in the preparation of this communication), and other customers of the Firm may be long or short the financial instruments referred to herein, may have acquired such positions at prices and market conditions that are no longer available, and may have interests different or adverse to your interests.

This communication is provided for information and discussion purposes only. It does not constitute an offer or solicitation to purchase or sell any financial instruments. The information contained in this communication is based on generally available information and, although obtained from sources believed by the Firm to be reliable, its accuracy and completeness is not guaranteed. Certain personnel or business areas of the Firm may have access to or have acquired material non-public information that may have an impact (positive or negative) on the information contained herein, but that is not available to or known by the author of this communication.

The Firm shall have no liability to the user or to third parties, for the quality, accuracy, timeliness, continued availability or completeness of the data nor for any special, direct, incidental or consequential loss or damage which may be sustained because of the use of the information in this communication or otherwise arising in connection with this communication, provided that this exclusion of liability shall not exclude or limit any liability under any law or regulation applicable to the Firm that may not be excluded or restricted.

The provision of information is not based on your individual circumstances and should not be relied upon as an assessment of suitability for you of a particular product or transaction. Even if we possess information as to your objectives in relation to any transaction, series of transactions or trading strategy, this will not be deemed sufficient for any assessment of suitability for you of any transaction, series of transactions or trading strategy.

The Firm is not acting as your advisor, fiduciary or agent and is not managing your account. The information herein does not constitute investment advice and the Firm makes no recommendation as to the suitability of any of the products or transactions mentioned. Any trading or investment decisions you take are in reliance on your own analysis and judgment and/or that of your advisors and not in reliance on us. Therefore, prior to entering into any transaction, you should determine, without reliance on the Firm, the economic risks or merits, as well as the legal, tax and accounting characteristics and consequences of the transaction and that you are able to assume these risks.

Financial instruments denominated in a foreign currency are subject to exchange rate fluctuations, which may have an adverse effect on the price or value of an investment in such products. Investments in financial instruments carry significant risk, including the possible loss of the principal amount invested. Investors should obtain advice from their own tax, financial, legal and other advisors, and only make investment decisions on the basis of the investor's own objectives, experience and resources.

This communication is not intended to forecast or predict future events. Past performance is not a guarantee or indication of future results. Any prices provided herein (other than those that are identified as being historical) are indicative only and do not represent firm quotes as to either price or size. You should contact your local representative directly if you are interested in buying or selling any financial instrument, or pursuing any trading strategy, mentioned herein. No liability is accepted by the Firm for any loss (whether direct, indirect or consequential) that may arise from any use of the information contained herein or derived herefrom.

Although the Firm is affiliated with Citibank, N.A. (together with its subsidiaries and branches worldwide, "Citibank"), you should be aware that none of the other financial instruments mentioned in this communication (unless expressly stated otherwise) are (i) insured by the Federal Deposit Insurance Corporation or any other governmental authority, or (ii) deposits or other obligations of, or guaranteed by, Citibank or any other insured depository institution. This communication contains data compilations, writings and information that are proprietary to the Firm and protected under copyright and other intellectual property laws, and may not be redistributed or otherwise transmitted by you to any other person for any purpose.

IRS Circular 230 Disclosure: Citi and its employees are not in the business of providing, and do not provide, tax or legal advice to any taxpayer outside of Citi. Any statements in this Communication to tax matters were not intended or written to be used, and cannot be used or relied upon, by any taxpayer for the purpose of avoiding tax penalties. Any such taxpayer should seek advice based on the taxpayer's particular circumstances from an independent tax advisor.

© 2019 Citigroup Global Markets Inc. Member SIPC. All rights reserved. Citi and Citi and Arc Design are trademarks and service marks of Citigroup Inc. or its affiliates and are used and registered throughout the world.

